



# Determination of Aflatoxin M1 via FREESTYLE ThermELUTE™ with Online HPLC-Measurement



# Determination of Aflatoxin M1 via FREESTYLE ThermELUTE™ with Online HPLC-Measurement

#### Principle of the Method

Aflatoxin M1 is a highly toxic mycotoxin which gets formed from aflatoxin B1 within animals consuming it in their feed. The toxin (fig. 1) can be found in milk, dairy products, meat and eggs. Due to the toxic effects on humans, the European Community (EC) has set maximum levels in several matrices in the Commission Regulation (EC) No 1881/2006 and amended by Commission Regulation (EU) 165/2010.

Fig. 1: Structure of Aflatoxin M1

In this application note is described how the toxin, that was extracted according to the specifications, is automatically processed with the FREESTYLE ThermELUTE™ system, cleaned-up on the immunoaffinity column AflaCLEAN M1 SMART, and injected online in the HPLC system with fluorescence detector for measurement.

Due to the special technology the time needed for the complete process including clean-up and measurement is only about 30 minutes. The analyte is thereby measured precisely in the lower ppt-range.

#### **Procedure**

The samples of the respective matrix are extracted, diluted and filtrated according to the specifications of the AflaCLEAN M1 SMART manual. An aliquot filled into a 16 mL vial is placed in the FREESTYLE ThermELUTE™ system. The immunoaffinity columns that are needed for the processing are put in a separate rack corresponding to the number of samples. Once the HPLC system is ready for use the automated processing can begin.

More than 70 samples per day can be completely handled and measured in a continuous process, because the subsequent sample is already handled by the FREESTYLE sytem while the previous sample is measured by the HPLC system.

SOLUTIONS BY

# ThermELUTE™ and SMART Columns The fast combination

#### **Materials and Chemicals**

1.	FREESTYLE BASIC	P/N 12663
2.	FREESTYLE SPE	P/N 12668
3.	FREESTYLE ThermELUTE™	P/N 13691
4.	Adjustment tool for SMART columns	P/N 13768
5.	Special tray for 60 SMART columns	P/N 13497
6.	Frame, adjustable	P/N 14062
7.	Tray for 30 x 16 mL vials	P/N 11933
8.	Frame for trays	P/N 11915
9.	Screw-thread vials, 16 mL	P/N V0016 (100

Screw-thread vials, 16 mL
 AflaCLEAN M1 SMART
 P/N V0016 (100 pcs/pck)
 P/N 14246 (100 pcs/pck) or

P/N 14248 (1000 pcs/pck)

11. Injection needle P/N 13544 (1000 pcs/pck)

12. Methanol p.a.

13. Water p.a.

14. Aflatoxin M1-Eluator

15. Standard laboratory equipment including HPLC with fluorescence detector



Gripper takes adapter.

Adapter takes columns.

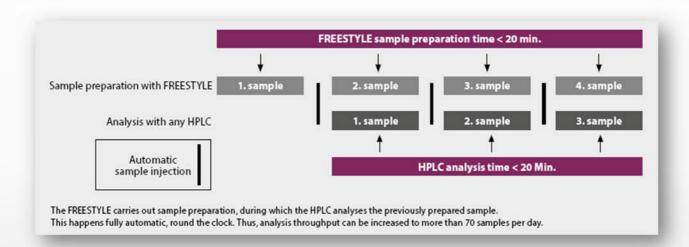


Columns is transferred into the ThermELUTE™ module.



#### Parameterization of the FREESTYLE ThermELUTE™ Method

LCTech FreeStyle - Report on Method	io. Themiliate	D410. 02. 12.20	4 Time: 12:13:10
Name: Aflatoxin_M1_Milch.tel	540 2.555-5.05 250-500		
Column:	AflaCLEAN_SMAF		
Initial System Cleaning Port:	9	40/60 MeOH/Water	
Sample Volume:	20 ml	Bottle type: Type1@60 m	
Flow rate sample:	1 ml/min.		
Port for 1. cleaning step after loading	9	40/60 MeOH/Water	
Port for 2. cleaning step after loading	1	HPLC Water	
Volume washing solution:	4 ml		
Flow rate washing solution:	1 ml / min.		
Port for 2. Washing solution:	1	HPLC Water	
Elution positioning volume:	810 µl		
00 (A)	Standard = 600 µl		
Flow rate eluting solution:	1.5 ml / min.		
Eluting solution:	11	Elutionsolvent	
Temperature heating:	98 °C		
Heating time:	360 sec.		
Cooling time:	0 sec.		
Cleaning Step - Solvent from Port:	9	40/60 MeOH/Water	
Wait minimum process time for a longe	er HPLC measureme	nt 20 mir	).
Use pressure limitation function during	loading and washing	J	
Pressure limit for syringe pump		80 dig	its
If pressure limit is triggered:			
Time from start of sample to injection f	or HPLC	20 mir	1.
Maximum count of triggered samples i	n series	3 Sam	ple /s



# Results Recoveries and Chromatograms

#### **Exemplary Recovery Rates**

The matrices were processed according to the recommended extraction protocols and handled with the FREESTYLE ThermELUTE™.

Content of Aflatoxin M1 for various matrices:

Matrix	Matrix Load [g]	Recovery [%]
Milk	10	96
Raw milk	10	90
Milk powder	1,0	98

The samples were spiked with 80 ppt (80 ng/kg) respectively and the recovery rates were determined on the basis of a standard calibration curve.

The recovery rates were corrected by the quantity of toxin that was found in the samples that were not spiked.



#### **Exemplary Chromatograms**

**HPLC** conditions:

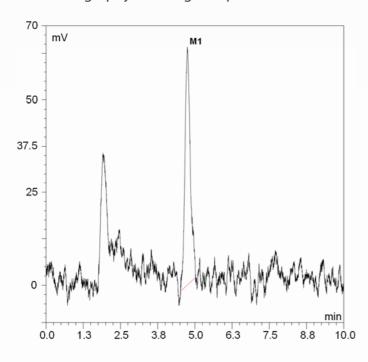
Flow rate: 1.2mL/min, acetonitrile / water / methanol (15/60/30 (v/v/v))

Separation column: RP C18 (LCTech P/N 10522)

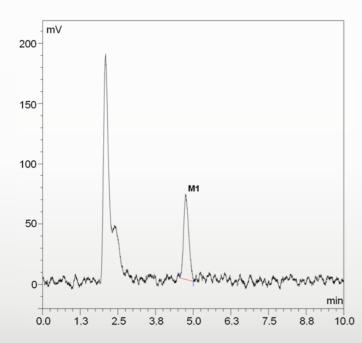
Fluorescence detection

Excitation wavelength: 365nm Emission wavelength: 435 nm

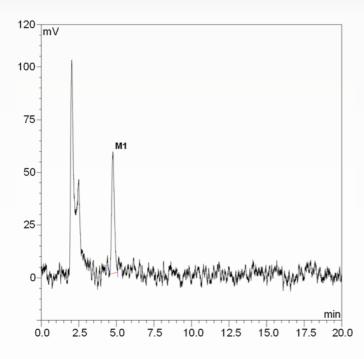
Chromatography of 0.8 ng/400 µL aflatoxin M1 standard



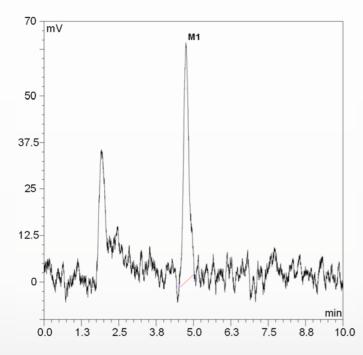
Chromatography of aflatoxin M1 0.8 ng in 10 mL milk UHT (80 ppt) extracted, according to the protocol for UHT and raw milk.



Chromatography of aflatoxin M1, extracted from raw milk according to the official AOAC 2000.08 method, spiked with 80 ppt aflatoxin M1.



Chromatography of Aflatoxin M1, extracted from milk powder according to the described protocol and spiked with 80 ppt aflatoxin M1.



# Literature and Regulations

- AOAC Official Method 2000.08
   Aflatoxin M1 in Liquid Milk.
   Immunoaffinity Column by Liquid Chromatography.
   First Action 2000
- DIN EN ISO 14501:2008-01
   European norm for extraction and analysis of aflatoxin M1 in milk and milk powder
- EC 165/2010
   COMMISSION REGULATION (EU) No 165/2010
   of 26 February 2010
   amending Regulation (EC) No 1881/2006 setting maximum levels for certain contaminants in foodstuffs as regards aflatoxins
- H. Marina Martins, RPCV (2007) 102 (563-564) 321-325 Aflatoxin M1 determination in cheese by immunoaffinity column clean-up coupled to high-performance liquid chromatography



## Contact

LCTech GmbH
Daimlerstraße 4
84419 Obertaufkirchen
Germany

Tel.: +49 8082 2717-0 Fax: +49 8082 2717-100 E-Mail: info@LCTech.de

www.LCTech.de www.LCTech-online.com **SOLUTIONS BY** 



